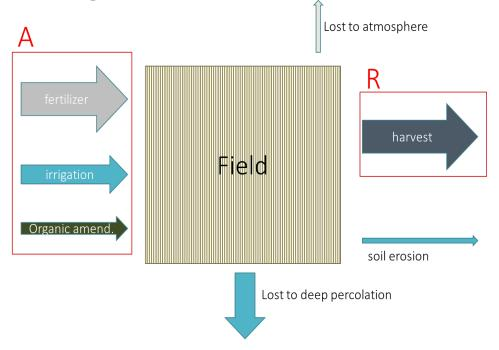
# Precedential Developments in Regulation of Agricultural Lands

Emel G. Wadhwani
Office of Chief Counsel

North Coast Regional Water Board Meeting 2/20/19 Agenda Item 4

#### Nitrogen Fluxes





#### Governing Law





- Water Code sections 13263, 13267, 13269
- Nonpoint Source Policy (2004)
- Antidegradation Policy (1968)
- Precedential State Water Board Order 2018-0002 (East San Joaquin)



## Agricultural Permits



#### **Receiving Water Limitations**

- Discharges may not cause or contribute to exceedances of water quality objectives
- Immediate compliance or time schedule

Antidegradation findings

Requirements for Management Practice Implementation

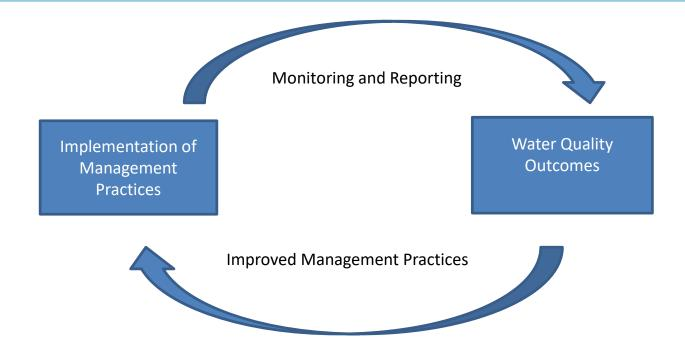
- Farm plans
- Nutrient management plans

Monitoring and Reporting Requirements

- Surface water monitoring
- Groundwater monitoring
- Drinking water well sampling

Coalition-based vs. direct regulation



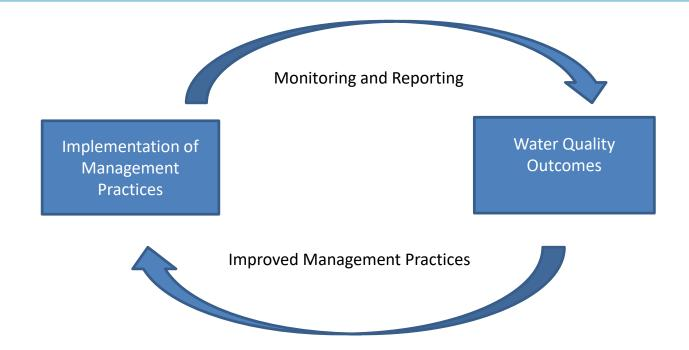




"... the NPS Policy expressly requires time schedules and quantifiable milestones; the purpose is to assure that the water quality objectives are eventually met. But there is no requirement that the ultimate goal of preventing and cleaning up NPS pollution be accomplished within the lifespan of the modified waiver. . . . Without specific time schedules and quantifiable milestones, there is not a 'high likelihood' the program will succeed in achieving its objectives, as required by NPS Policy."

Monterey Coastkeeper v. State Water Resources Control Board (2018) 28 Cal.App.5<sup>th</sup> 342.













## Agricultural Permits



#### **Receiving Water Limitations**

- Discharges may not cause or contribute to exceedances of water quality objectives
- Immediate compliance or time schedule

Antidegradation findings

Requirements for Management Practice Implementation

- Farm plans
- Nutrient management plans

Monitoring and Reporting Requirements

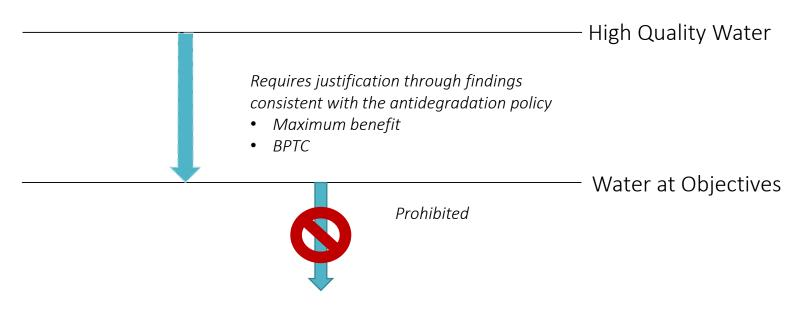
- Surface water monitoring
- Groundwater monitoring
- Drinking water well sampling

Coalition-based vs. direct regulation





#### Antidegradation



Association De Gente Unida Por El Agua v. Central Valley Regional Water Quality Control Board (2012) 210 Cal.App.4<sup>th</sup> 1255





## Agricultural Permits



#### **Receiving Water Limitations**

- Discharges may not cause or contribute to exceedances of water quality objectives
- Immediate compliance or time schedule

Antidegradation findings

Requirements for Management Practice Implementation

- Farm plans
- Nutrient management plans

Monitoring and Reporting Requirements

- Surface water monitoring
- Groundwater monitoring
- Drinking water well sampling

Coalition-based vs. direct regulation



#### **Petitions**





#### State Water Board Order WQ 2018-0002

Reviewed Central Valley Water Board's Agricultural Waste Discharge Requirements for the Eastern San Joaquin Watershed

Established statewide precedential requirements for nitrogen tracking and reporting and other components of agricultural land permits

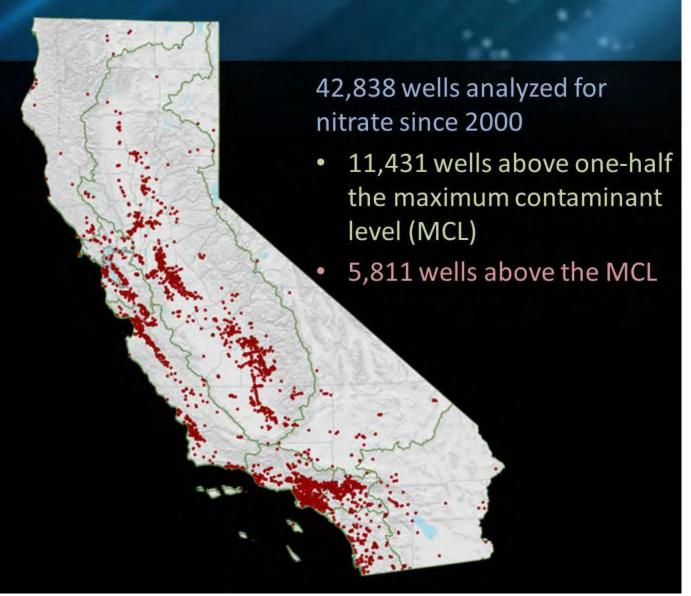
Regional water boards to incorporate requirements into the permits by February 2023

#### Framing the Issue - Background

- UC Davis Nitrate Report and State Water Board Report to the Legislature, 2012
- Nitrogen Tracking Task Force Report, CDFA, 2013
- Agricultural Expert Panel Report, SWRCB,
   2014



#### Framing the Issue – Nitrate in Groundwater



#### Framing the Issue – Nitrate in Groundwater




- All growers must prepare an irrigation and nitrogen management plan
  - Certification
- All growers must report nitrogen applied (A) and removed (R) values





 Tracking applied nitrogen (A) and removed nitrogen (R) – A/R and A-R; multi-year values



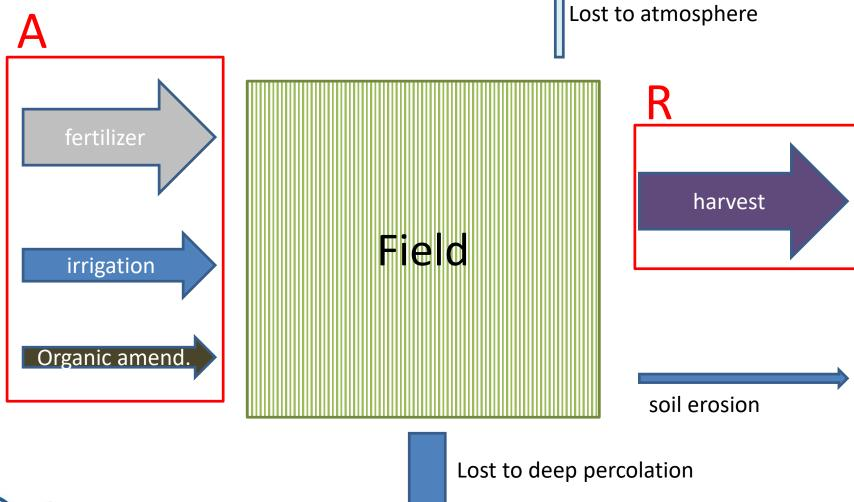
A: Nitrogen applied to the field in fertilizer, organic amendments, and irrigation water

R: Nitrogen removed from field in harvested or other materials or as sequestered in permanent crops






#### Nitrogen Fluxes





- Nitrogen Applied
  - Fertilizer, organic amendment, irrigation water
- Nitrogen Removed
  - Yield x crop-specific coefficient
  - Regional water boards to approve coefficients





#### **Exceptions:**

- Not precedential where a category of growers affirmatively demonstrates that applied nitrogen is not expected to seep below the root zone in amounts that could impact groundwater and is not expected to discharge to surface water
- Limited or delayed nitrogen reporting for some categories of growers



- Coalition-based regulatory programs provide for anonymous data reporting
- Direct reporting where no coalition





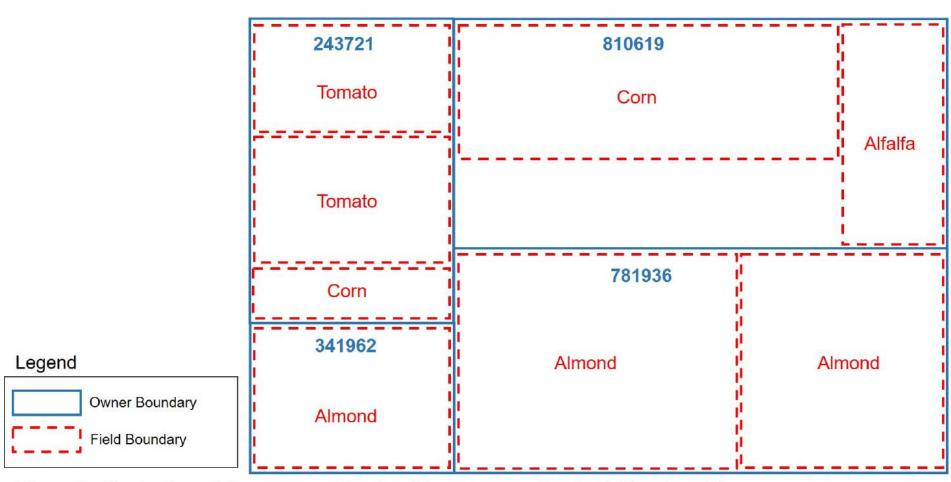


Figure 1. Illustration of Anonymous Member ID, corresponding to Tables 1 and 2

TABLE 2
Sample Field-Level Nitrogen Data Reported to the Regional Board by Anonymous
Member ID\*

Anonymous Member ID	Crop for each field	N Applied via Fertilizer (lbs/ac)	N Applied via Organics/ Compost (lbs/ac)	N Applied via Irrigation (lbs/ac)	Total Nitrogen Applied (lbs/ac)	Nitrogen Removed (lbs/ac)	A/R	A-R (lbs/ac)	3 yr A/R
		The second second second						48	
243721	Tomato <sub>1</sub>	180	10	6	196	148	1.3	40	1.3
243721	Tomato <sub>2</sub>	150	0	45	195	60	3.3	135	3.7
243721	Corn, silage	230	0	17	247	210	1.2	37	1.4
341962	Almond	180	5	22	207	140	1.5	67	1.3
810619	Corn, grain	200	0	5	205	120	1.7	85	1.6
810619	Alfalfa	0	0	35	35	510	0.1	-475	0.1
781936	Almond <sub>1</sub>	250	0	0	250	130	1.9	120	2.1
781936	Almond <sub>2</sub>	135	10	31	176	54	3.3	122	3.6

<sup>\*</sup>The data in this table is for illustrative purposes only and does not represent actual data collected. If multiple crop types are grown in the same field over the course of a year or over several years, variations on field nomenclature and crop reporting will be necessary. For example, the field could be identified as the same field in an extra column and an extra row could be added for each crop.

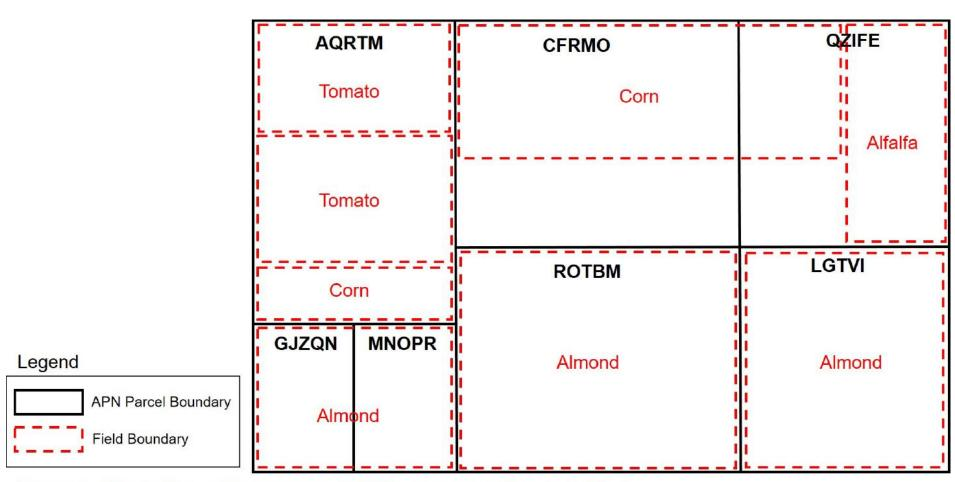


Figure 2. Illustration of Anonymous APN ID, corresponding to Table 3

Sample Field-Level Nitrogen Data Reported to the Regional Board by Anonymous APN ID\*

TABLE 3

N Applied <u>Groundwater</u> N Applied via N Applied Total <u>Sub-basin (Per</u> via Organics/ via Nitrogen Nitrogen  Anonymous <u>DWR Bulletin</u> Crop for Fertilizer Compost Irrigation Applied Removed A-R										
APN ID	<u>118)</u>	each field	(lbs/ac)	(lbs/ac)	(lbs/ac)	(lbs/ac)	(lbs/ac)	A/R	(lbs/ac)	3 yr A/R
AQRTM	5-22.02	Tomato <sub>1</sub>	180	10	6	196	148	1.3	48	1.3
AQRTM	5-22.02	Tomato <sub>2</sub>	150	0	45	195	60	3.3	135	3.7
AQRTM	5-22.02	Corn, silage	230	0	17	247	210	1.2	37	1.4
GJZQN	5-22.04	Almond	180	5	22	207	140	1.5	67	1.3
MNOPR	5-22.04	Almond	180	5	22	207	160	1.3	47	1.2
CFRMO	5-22.03	Corn, grain	110	0	5	115	92	1.3	23	1.6
QZIFE	5-22.02	Corn, grain	110	0	5	115	92	1.3	23	1.6
QZIFE	<u>5-22.02</u>	Alfalfa	135	10	31	176	54	3.3	122	3.6
ROTBM	5-22.06	Almond	250	0	0	250	130	1.9	120	2.1
LGTVI	5-22.04	Almond	135	10	31	176	54	3.3	122	3.6

<sup>\*</sup>The data in this table is for illustrative purposes only and does not represent actual data collected. If multiple crop types are grown in the same field over the course of a year or over several years, variations on field nomenclature and crop reporting will be necessary. For example, the field could be identified as the same field in an extra column and an extra row could be added for each crop.

Sample Township-Level Nitrogen Data Reported to the Regional Board\*

TABLE 4

					111	Total			
		Total	N Applied via	N Applied via	N Applied via	Nitrogen	Nitrogen		
Township		Acreage	Fertilizer (total	4440	Irrigation	Applied	Removed		A-R
Range (TR)	Crop	(ac)	lbs)	(total lbs)	(total lbs)	(total lbs)	(total lbs)	A/R	(total lbs)
02S07E	Almonds	88	20000	60	2390	22450	22400	1.0	50
02S07E	Corn, silage	54	12420	0	650	13070	11340	1.2	1730
02S07E	Walnuts	35	5250	0	500	5750	3575	1.6	2175
05S14E	Almonds	115	20700	0	3540	24240	16100	1.5	8140
05S14E	Corn, grain	600	66000	250	0	66250	55200	1.2	11050
05S14E	Grapes	112	2800	75	200	3075	3140	1.0	-65
05S14E	Oats	32	(2-2)	(22			225	(0.00	0.22
05S14E	Pistachios	1293	155160	0	3550	158710	108612	1.5	50098
05S14E	Wheat	1040	156000	200	900	157100	104000	1.5	53100
06S09E	Almonds	38	5700	0	705	6405	2052	3.1	4353
06S09E	Corn, grain	2144	235840	0	9858	245698	197248	1.2	48450
07S11E	Almonds	4696	657440	2000	3250	662690	422640	1.6	240050
07S11E	Tomatoes	891	160380	0	9928	170308	131868	1.3	38440
07S11E	Walnuts	105	15750	45	0	15795	8400	1.9	7395
08S13E	Barley	400	57000	200	400	57600	32000	1.8	25600
10S15E	Almonds	9328	2000000	800	14048	2014848	1679040	1.2	335808
10S15E	Corn, grain	387	42570	250	0	42820	35604	1.2	7216
10S15E	Tomatoes	91	12000	30	500	12530	17900	0.7	-5370
10S15E	Walnuts	80	11500	0	50	11550	9600	1.2	1950
11S17E	Almonds	9817	1511000	0	820	1511820	1079870	1.4	431950
11S17E	Corn, silage	54	12420	0	650	13070	11340	1.2	1730
11S17E	Walnuts	760	140000	300	6000	146300	66500	2.2	79800
13S17E	Almonds	1724	410000	0	3760	413760	258600	1.6	155160
13S17E	Tomatoes	186	19500	10	0	19510	1467	13.3	18043
13S17E	Walnuts	189	30000	200	1550	31750	6250	5.1	25500

<sup>\*</sup>The data in this table is for illustrative purposes only and does not represent actual data collected.

#### Use of AR Data by Regional Boards



- Verify that appropriate follow up is conducted and responsive management practices are implemented
- May request names and locations on a case-by-case basis



#### Use of AR Data by Regional Boards



 Approve groundwater protection targets for nitrogen loading within a township



#### Use of AR Data by Regional Boards



 Evaluate field-level data for development of acceptable ranges for multi-year A/R ratio target values



#### On-Farm Drinking Water Well Sampling

- Sampling for nitrates; additional constituents discretionary
- Notification to users







#### Replacement Water?

OE Settlements

Salinas Basin Agricultural Stewardship Group (2017)

Kaweah Basin, Tulare Basin, and Kings River Watershed Coalitions (2019)

- CV-Salts
- Legislation



30

# Summary of Other Requirements



# Outreach and Training

- All growers must participate in outreach events
- Regional water boards have discretion over the precise form and frequency of outreach





#### Management Practice Reporting

- All growers must report management practices
- Regional water boards have discretion as to the form and frequency of submissions
- In third-party programs, field-level management practice implementation data must be submitted by the coalition to the regional water board, but must have anonymous identifiers



TABLE 1
Sample Field-Level Management Practice Data Reported to the Regional Board by Anonymous Member ID\*

ID	Data from INMP Summary Report						Data fro	Data from MPIR					
Anonymous Member ID	Сгор	Outlier Notificati on? (Annual)	INMP Certification Method (Annual)	Irrigation Method	Irrigation Practices (Annual)	Nitrogen Management Practices (Annual)	Pest Management Practices (Every Five Years)	Sediment and Erosion Management Practices (Every Five Years)	Irrigation wells? Abandoned wells? (Eveny Five Years)	In a SQMP area? (Annual)	Practices implemented to comply with SQMP	In a GQMP area?	Practices implemented to comply with GQMP
243721	Tomato <sub>1</sub>	Yes	CCA	Drip	Measured soil moisture	Evaluated crop nitrogen need; used fertigation		Used off season cover crop	Yes, No	No	NA	No	NA
243721	Tomato <sub>2</sub>	No	CCA	Drip	Weather-based measured soil moisture	Used tissue/petiole testing		Stabilized creek and stream banks	Yes, Yes	No	NA	No	NA
243721	Corn	No	Self	Furrow	Tailwater return	Used split fertilizer applications	none	No irrigation drainage	Yes, Yes	No	NA	No	NA
341962	Almond	No	NRCS	Drip	Weather-based scheduleing	Used split fertilizer applications	SOUTH ACCOUNTS NOT	Field is lower than surrounding terrain	Yes, No	Yes	Limited edge of field spraying	Yes	Used split fertilizer application
810619	Corn	No	CCA N/A	Furrow	Tailwater return	Tested irrigation water nitrogen concentration	Used vegetated	Flow dissipaters, stabilitied creed and stream banks	No, No	Yes	integrated pest management	No	NA
810619	Alfalfa	Yes	Self_N/A	Border flood	Laser-leveled fields	none	Applied no pesticides	Used in-furrow dams	No, Yes	Yes	integrated pest management	No	NA
781936	Almond <sub>1</sub>	No	CCA	Sprinkler	Measured soil moisture	Tested soil for residual nitrogen		irrigated with drip or micro irrigation syst.	Yes,No	No	NA	Yes	Compost added to soil
781936	Almond <sub>2</sub>	No	CCA	Flood	Irrigation based on crop water need	Tested soil for residual nitrogen		Planted cover corps or native vegetation	Yes, Yes	No	NA	Yes	Compost added to soil

#### Sediment and Erosion Plan

- All growers with potential to cause erosion and discharge sediment that may degrade surface waters must implement sediment and erosion control practices
- Regional water boards have discretion as to how these practices are documented and reported





# Water Quality Monitoring

 Surface water quality monitoring required, but no specific direction set in precedential order





# Water Quality Monitoring

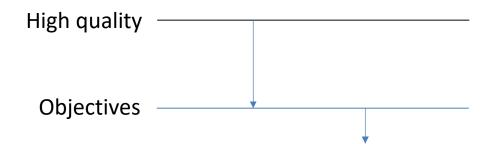
 Requirement for groundwater quality trend monitoring is precedential, however, specific requirements and monitored constituents left to the discretion of regional water boards





#### Antidegradation

- Landscape-level, generalized analysis is reasonable for diffuse non-point source discharges
- Maximum benefit and best practicable treatment or control analysis must evolve as understanding of impacts to water quality and methods of control advances



# Coalition Recordkeeping Requirements

- All coalitions to maintain reports and records for ten years
- Back up files must be stored in a secure, offsite location managed by an independent entity






#### Going Forward

#### Triennial Reporting to the State Water Board

- Anticipated that regional water boards will report:
  - Progress on precedential aspects of order
  - Progress on outreach for management practice implementation
  - Progress on enrollment of non-filers





#### **Going Forward**



 Three lawsuits filed challenging compliance of the petition order with the Nonpoint Source Policy and the Antidegradation Policy



